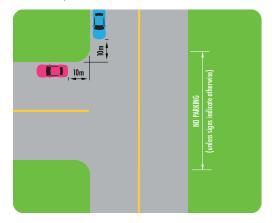
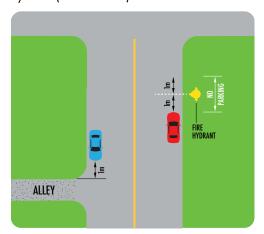
## **Parking Near an Intersection**

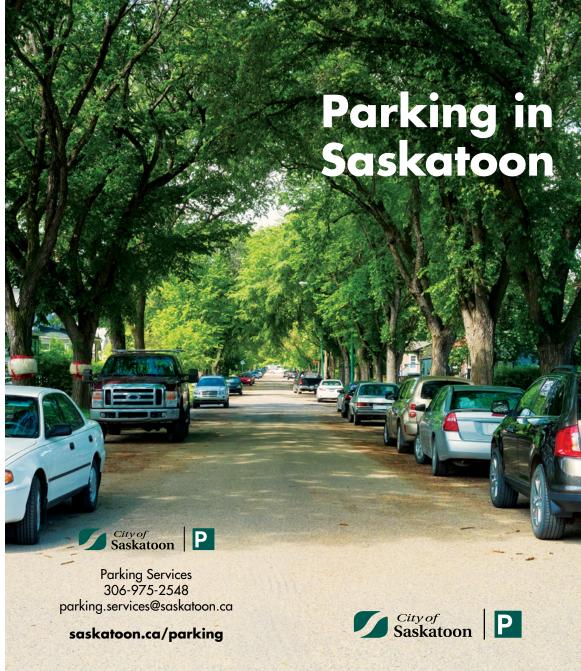
Vehicles cannot be parked within ten metres of an intersection. Parking is not allowed along the continuous side of a "T" intersection unless there are signs indicating otherwise (as illustrated).



## Parking Near a Fire Hydrant, Driveway or Alley

Vehicles cannot be parked within one metre of a driveway or alley and must be parked at least one metre from the centre of a fire hydrant (as illustrated).








## Parking Services is responsible for enforcing parking regulations that promote public safety, enhance traffic flow and maintain community standards.



- 1. Watch for signs that indicate where parking is and is not allowed, for how long and which areas require payment.
- 2. Know the difference between 'No Parking' and 'No Stopping'.



- No Parking Vehicles can only stop briefly to load or unload. You may not park your vehicle and wait for someone.
- No Stopping Vehicles must not stop for any reason, including dropping off or picking up passengers.





4. Leave accessible parking spaces for people with a disability.

People without a valid government issued disabled parking permit are not allowed to park in or use these areas under any circumstance. Permits must be clearly displayed in vehicles.



- 5. Pay attention to curbs, corners, driveways and fire hydrants. Vehicles must be:
  - Ten metres from a corner with or without a painted crosswalk.
  - 15 metres from a pedestrian corridor\* unless there are signs indicating otherwise.
  - One metre from a driveway or alley.
  - One metre from the centre of a fire hydrant.
  - Within 30 centimetres from the curb.



- 6. Enter the correct license plate information when paying for parking at a FlexParking station or when using the Parkedin app. Much like a password, your plate number must be entered correctly for the system to verify your payment.
- 7. Respect parking time limits. Vehicles may be parked on a city street for up to 72 hours, except as otherwise indicated by a sign or provided for in the Traffic Bylaw. Vehicles displaying a parking permit, such as a Residential Parking Permit or Disabled Parking Permit, must also observe the 72 hour time limit.



8. Know the parking restrictions for over-length and recreational vehicles. Over-length units longer than six metres are not allowed to park in a pay parking zone and, with the exception of recreational vehicles, may only park unattended for up to an hour on a residential street.



Recreational vehicles cannot be parked on a residential street for more than 36 hours and must be removed from all streets for at least 48 hours prior to being parked again.



- 9. Do not park in an alley unless your vehicle is being actively loaded or unloaded and is not blocking traffic.
- 10. Get to know your neighbours.



Most parking issues in residential areas can be resolved by neighbours discussing the problem and working toward a mutually beneficial solution for all involved. Remember, the street in front of your house does not belong to you.

\*Crosswalk with overhead illuminated signage.



For more information, visit saskatoon.ca/parking