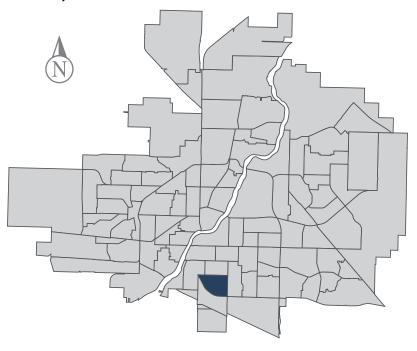
Avalon

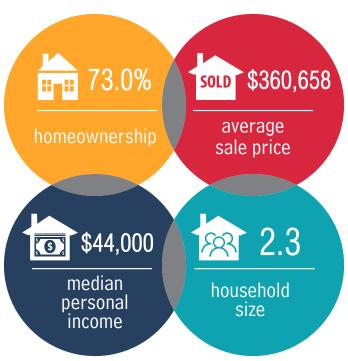
MUNICIPAL WARD 7



Population 3,375



COMMUNITY QUICK FACTS

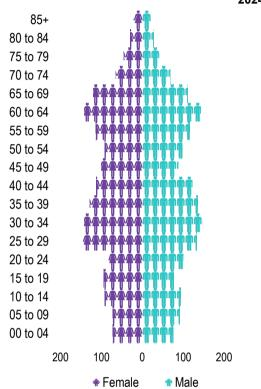




AVALON

3347 3362 3382 3375 2021 2022 2023 2024 Source: eHealth Saskatchewan, 2024

Age Group



Source: eHealth Saskatchewan, 2024

Ethnic Diversity	
* Higher number indicates greater diversity	2021
Avalon	0.17
Saskatoon	0.46

Source: 2021 Census

Mother Tongue	
Top Languages	2021
English	2765
French	40
German	20
Ukrainian	25

Source: 2021 Census

Mode of Travel to Work

Driver: Car, Truck, Van

Passenger: Car, Truck, Van

Public Transit

50

Walked

Bicycle

Other

15

Source: 2021 Census Long Form

Registered Vehicles		
	2022	2023
Total (LV & PV)	3222	3319
Per Person	1.0	1.0
Saskatoon Per Person	0.9	0.9

LV - light vehicles (commercial & private) PV - private passenger vehicle Source: SGI

Education Level	
	2021
No Certificate/diploma/degree	85
High school certificate or equivalent	425
Apprentice/trades certificate/diploma	230
College/CEGEP/non-university cert./dipl.	385
University diploma or degree	105

Postsecondary Enrolment			
	2021	2022	2023
Saskatchewan Polytechnic	23	44	37
University of Saskatchewan	129	116	135

Source: 2021 Census Long Form

Source: Saskatchewan Polytechnic Administrative Office and University of Saskatchewan Registrar's Office

Enrolment by School

P- Saskatoon Public School	S - Greater Saskatoon Catholic School		
	2021	2022	2023
Georges Vanier School (s)	391	426	426
John Lake School (p)	223	235	233

Source: Saskatoon Public School Division & Greater Saskatoon Catholic Schools

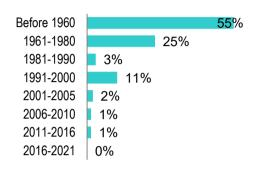


Household Structure 2021 One-family households 830 Multiple-family households 10 Non-family households 465 Total one-parent families 165 Total households 1375 Household size 2.3

Source: 2021 Census

Age of Dwelling

2021



Source: 2021 Census

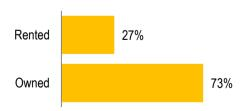
Housing Affordability		
Median Multiple	2023	
Saskatoon	4.21	
Avalon	5.38	
Note: Median Multiple of 3.0 & under is rated as "affordated as "a	ole"	

Source: City of Saskatoon, Assessment & Taxation and RBC Economics Research

Housing Costs	
	2021
Average Owner's Major Payments	\$1,320
Average Gross Rent	\$1,196
Source: 2021 Census	

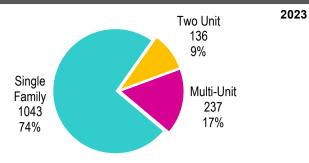
Housing by Tenure

2021



Source: 2021 Census

Dwelling Unit Count (Livable Units)



Total Dwellings 1416

Neighbourhood Area145.8 hectares360.2 acresDwelling Units per Area9.7 per hectare3.9 per acre

Source: City of Saskatoon, Planning & Development

Real Estate Sales		
2023	No. of Sales	Average Price
Condo Townhouse	2	\$ 496,500
High Rise Apt Condo	0	\$ 196,138
Low Rise Apt Condo	0	\$ -
Semi-detached	3	\$ 302,000
Semi-detached - two titles	1	\$ 422,000
Single Family Dwelling	45	\$ 386,654

Source: City of Saskatoon, Assessment & Taxation

Park Space			
2024	Hectares	Acres	
Total Park Area	4.0	9.8	
Population per Park Area	849.6	343.8	

Park Type: N - Neighbourhood D - District MD - Multi-district SU- Special Use I - Industrial

Avalon	N	1.8	4.4
CP Seeley	N	0.5	1.3
John Lake	N	1.7	4.1

Source: City of Saskatoon, Planning & Development

AVALON

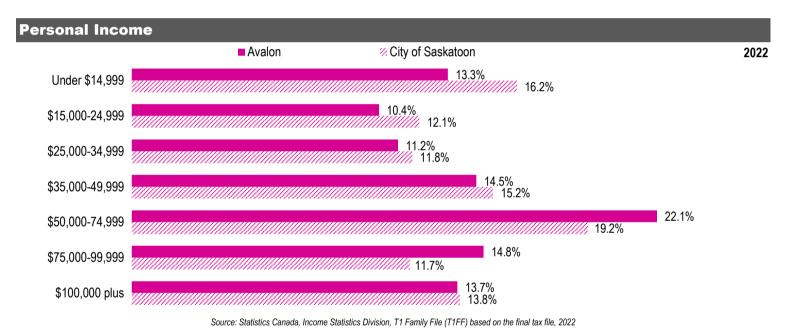
Voter T	urn-out ('	%)
Provincial	2007	84%
Federal	2008	59%
Civic	2009	36%
Federal	2011	59%
Provincial	2011	62%
Civic	2012	43%
Federal	2015	74%
Provincial	2016	45%
Civic	2016	44%
Federal	2019	73%
Provincial	2020	61%
Civic	2020	37%

Source: City of Saskatoon, City Clerk's office; Elections Saskatchewan; and Elections Canada

Licensed Home-Based Businesses			
	2022	2023	
Saskatoon	5293	5531	
Avalon	75	92	

	Source: City of Saskatoon, Business License Program		
Labour Force			
		2022	
	Avalon	Saskatoon	
Labour Force Participation Rate	70.9%	69.3%	
Economic Dependency Ratio	17.0%	18.5%	
Median Total Income (personal)	\$50,480	\$44,650	
Provincial Index of Median Income (base=100)	116.70	103.30	
Canadian Index of Median Income (base=100)	117.20	103.60	

Source: Statistics Canada, Income Statistics Division, T1 Family File (T1FF) based on the final tax file, 2022



Major Occupation 2021 Manufacturing-Utilities 45 Natural resources - agriculture & related 60 Trades-Transport-Equip operators and related 360 Sale & Service 440 Art-Culture-Recreation-Sport 45 Education-Law Social-Community & Gov 290 Health 160 100 Natural-Applied sciences and related 295 Business-Finance-Administration Management

Source: 2021 Census