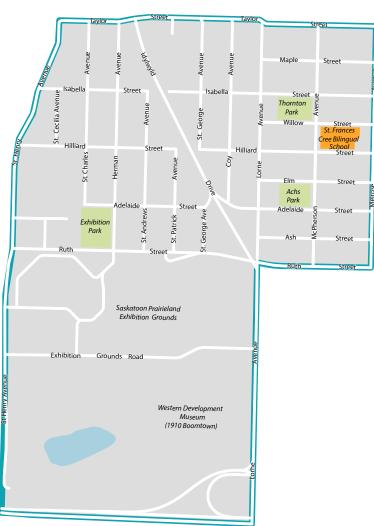
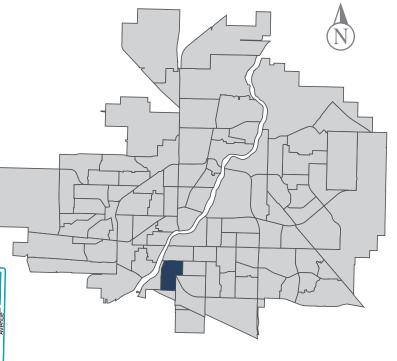
## Exhibition

## MUNICIPAL WARD 7

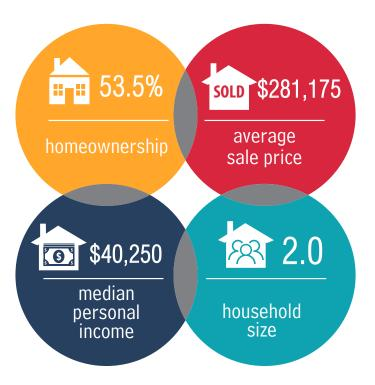


Population 2,636





## **COMMUNITY QUICK FACTS**



## **EXHIBITION**

## 2718 2619 2659 2636 2020 2021 2022 2023 Source: eHealth Saskatchewan, 2023

#### Age Group

#### **Ethnic Diversity**

* Higher number indicates greater diversity	2021
Exhibition	0.23
Saskatoon	0.46

Source: 2021 Census

Mother Tongue		
Top Languages	2021	
English	2245	
Cantonese	0	
French	20	
Russian	0	
Mandarin	0	

#### **Mode of Travel to Work**

Driver: Car, Truck, Van

Passenger: Car, Truck, Van

50

Public Transit

35

Walked

55

Bicycle

1030

Source: 2021 Census Long Form

	•		
Registered Vehicle	es		
		2021	2022
Total (LV & PV)		2112	2836
Per Person		0.8	1.1
Saskatoon Per Person		8.0	0.9
LV - light vehicles (commercial & private)	PV - private passenger vehicle		Source: SGI

Education Level	
	2021
No Certificate/diploma/degree	140
High school certificate or equivalent	460
Apprentice/trades certificate/diploma	140
College/CEGEP/non-university cert./dipl.	335
University diploma or degree	65

Source: 2021 Census Long Form

Postsecondary Enrolment				
	2020	2021	2022	
Saskatchewan Polytechnic	43	36	38	
University of Saskatchewan	86	92	75	

Source: Saskatchewan Polytechnic Administrative Office and University of Saskatchewan Registrar's Office

#### **Enrolment by School**

P- Saskatoon Public School	S - Gro	eater Saskatoon	Catholic Schools
	2020	2021	2022
St. Frances School (s)	356	402	428



# Household Structure 2021 One-family households 625 Multiple-family households 5 Non-family households 620 Total one-parent families 160 Total households 1310 Household size 2.0

Source: 2021 Census

2021

#### **Age of Dwelling** Before 1960 41% 1961-1980 30% 1981-1990 12% 1991-2000 5% 2001-2005 0% 2006-2010 2% 2011-2016 4% 2016-2021 5%

Source: 2021 Census

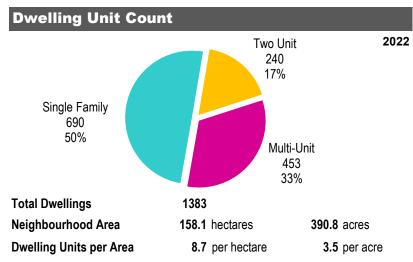
Housing Affordability			
Median Multiple	2021	2022	
Saskatoon	3.98	3.81	
Exhibition	3.20	3.32	
Note: Median Multiple of 3.0 & under is rated as "affordable"			

Source: City of Saskatoon, Assessment & Taxation and RBC Economics Research

Housing Costs	
	2021
Average Owner's Major Payments	\$1,324
Average Gross Rent	\$1,156
Source: 2021 Census	

Rented Owned 54%

Source: 2021 Census



Source: City of Saskatoon, Planning & Development

Real Estate Sales			
2022	No. of Sales	Averag	je Price
Condo Townhouse	2	\$	276,450
High Rise Apt Condo	0	\$	-
Low Rise Apt Condo	20	\$	122,970
Semi-detached	0	\$	-
Semi-detached - two titles	6	\$	394,392
Single Family Dwelling	47	\$	330,888

Source: City of Saskatoon, Assessment & Taxation

Park Space		
2022	Hectares	Acres
Total Park Area	2.8	7.0
Population per Park Area	936.2	378.8

Park Type: N - Neighbourhood D - District MD - Multi-district SU- Special Use I - Industrial

Achs	N	0.7	1.8
Exhibition	N	1.3	3.1
Thornton	N	0.8	2.0

Source: City of Saskatoon, Planning & Development

### **EXHIBITION**

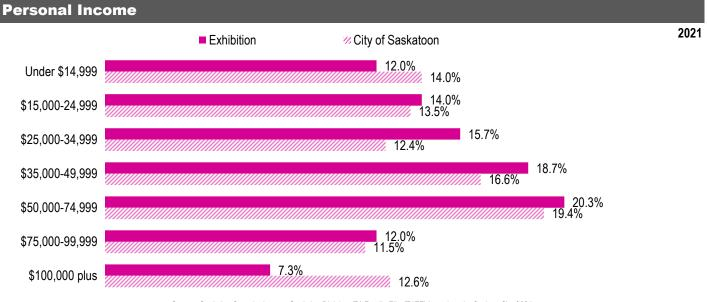
Voter T	urn-out	(%)
Provincial	2007	78%
Federal	2008	47%
Civic	2009	21%
Federal	2011	49%
Provincial	2011	53%
Civic	2012	29%
Federal	2015	70%
Provincial	2016	31%
Civic	2016	32%
Federal	2019	68%
Provincial	2020	56%
Civic	2020	30%

Source: City of Saskatoon, City Clerk's office; Elections Saskatchewan; and Elections Canada

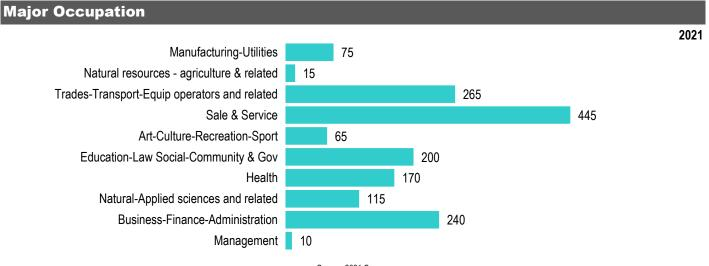
Licensed Home-Based Businesses				
		2021	2022	
Sa	askatoon	5353	5293	
E	Exhibition	57	61	
So	Source: City of Saskatoon, Business License Program			

Labour Force		
		2021
	Exhibition	Saskatoon
Labour Force Participation Rate	75.0%	69.7%
<b>Economic Dependency Ratio</b>	21.9%	19.5%
Median Total Income (personal)	\$40,670	\$43,820
Provincial Index of Median Income (base=100)	96.70	104.20
Canadian Index of Median Income (base=100)	97.60	105.20

Source: Statistics Canada, Income Statistics Division, T1 Family File (T1FF) based on the final tax file, 2021



Source: Statistics Canada, Income Statistics Division, T1 Family File (T1FF) based on the final tax file, 2021



Source: 2021 Census