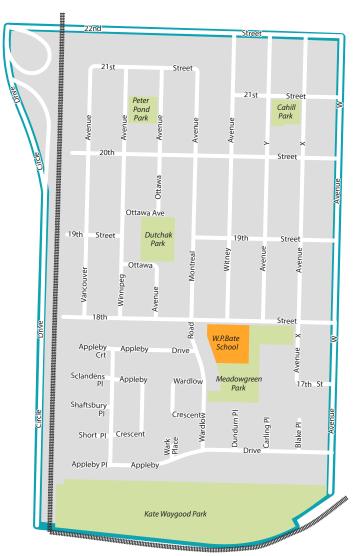
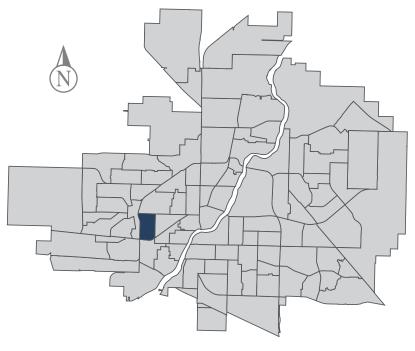
Meadowgreen

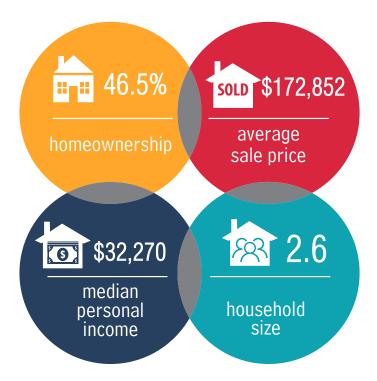
MUNICIPAL WARD 2





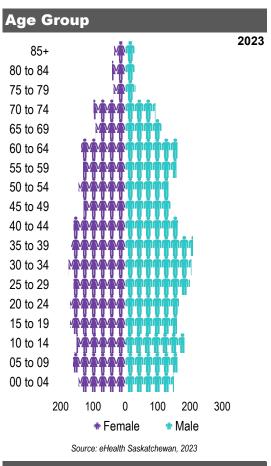


COMMUNITY QUICK FACTS



MEADOWGREEN

4638 4569 4771 4638 4423 2020 2021 2022 2023 Source: eHealth Saskatchewan, 2023

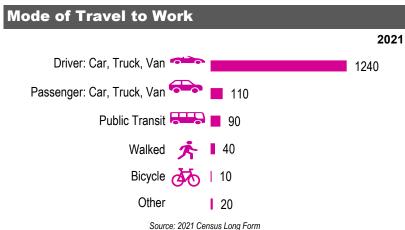


Ethi	nic	Div	ers	ity

Higher number indicates greater diversity	2021
Meadowgreen	0.70
Saskatoon	0.46

Source: 2021 Census

Mother Tongue	
Top Languages	2021
English	2645
Tagalog (Pilipino, Filipino)	190
Arabic	75
Spanish	70
Nepali	230



	Course: 202: Concao 2011g : 01111		
Registered Vehicl	les		
		2021	2022
Total (LV & PV)		2541	3192
Per Person		0.6	0.7
Saskatoon Per Person		0.8	0.9
LV - light vehicles (commercial & private)	PV - private passenger vehicle		Source: SGI

Education Level	
	2021
No Certificate/diploma/degree	565
High school certificate or equivalent	770
Apprentice/trades certificate/diploma	240
College/CEGEP/non-university cert./dipl.	355
University diploma or degree	95
Source: 2021 Census Long Form	

Postsecondary Enrolme	nt		
	2020	2021	2022
Saskatchewan Polytechnic	52	48	60
University of Saskatchewan	74	0	80

Source: Saskatchewan Polytechnic Administrative Office and University of Saskatchewan Registrar's Office

Enrolment by School

P- Saskatoon Public School	S - Gro	eater Saskatoon	Catholic Schools
	2020	2021	2022
W. P. Bate School (p)	288	278	337



Household Structure 2021 One-family households 815 Multiple-family households 10 560 Non-family households Total one-parent families 310 Total households 1540 2.6

Household size Source: 2021 Census

2021

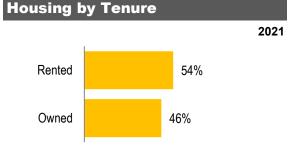
Age of Dwelling Before 1960 13% 1961-1980 59% 1981-1990 10% 1991-2000 8% 2001-2005 3% 2006-2010 3% 2011-2016 2%

Source: 2021 Census

Housing Affordabili	ty	
Median Multiple	2021	2022
Saskatoon	3.98	3.81
Meadowgreen	2.54	2.04
Note: Median Multiple of 3.0 & under is rated as "affordable"		

Source: City of Saskatoon, Assessment & Taxation and RBC Economics Research

Housing Costs	
	2021
Average Owner's Major Payments	\$1,210
Average Gross Rent	\$976
Source: 2021 Census	



Source: 2021 Census

Dwelling Unit Count 2022 Two Unit 216 Single Family 13% 782 45% Multi-Unit 728 42%

Total Dwellings 1726 **Neighbourhood Area** 123.4 hectares 304.8 acres **Dwelling Units per Area** 14.0 per hectare 5.7 per acre

Source: City of Saskatoon, Planning & Development

Real Estate Sales		
2022	No. of Sales	Average Price
Condo Townhouse	0	\$ -
High Rise Apt Condo	0	\$ -
Low Rise Apt Condo	13	\$ 44,108
Semi-detached	1	\$ -
Semi-detached - two titles	4	\$ 226,593
Single Family Dwelling	48	\$ 247,854

Source: City of Saskatoon, Assessment & Taxation

Park Space				
2022	Hectares	Acres		
Total Park Area	15.0	37.0		
Population per Park Area	319.0	129.1		

Park Type: N - Neighbourhood D - District MD - Multi-district SU- Special Use I - Industrial

Cahill	N	0.6	1.5
Dutchak	N	1.2	3.0
Kate Waygood	N	10.3	25.4
Meadowgreen	N	2.2	5.5
Peter Pond	N	0.6	1.5

Source: City of Saskatoon, Planning & Development

MEADOWGREEN

Voter T	urn-out (%)	
Provincial	2007	68%
Federal	2008	45%
Civic	2009	22%
Federal	2011	49%
Provincial	2011	52%
Civic	2012	19%
Federal	2015	55%
Provincial	2016	32%
Civic	2016	20%
Federal	2019	55%
Provincial	2020	45%
Civic	2020	17%

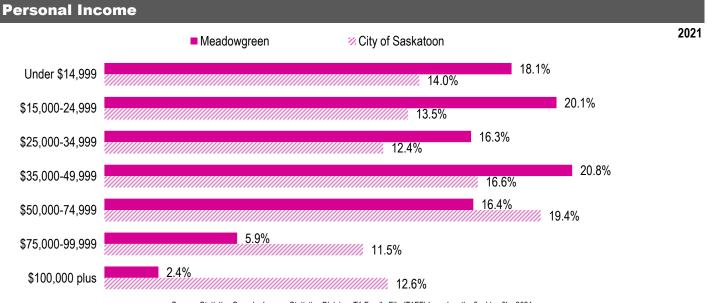
Source: City of Saskatoon, City Clerk's office; Elections Saskatchewan; and Elections Canada

Licensed Home-Based Businesses					
	2021	2022			
Saskatoon	5353	5293			
Meadowgreen	73	59			

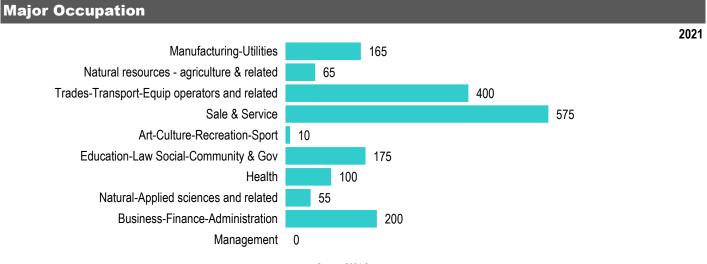
Source: City of Saskatoon, Business License Program

Labour Force		
		2021
	Meadowgreen	Saskatoon
Labour Force Participation Rate	60.0%	69.7%
Economic Dependency Ratio	44.4%	19.5%
Median Total Income (personal)	\$31,790	\$43,820
Provincial Index of Median Income (base=100)	75.60	104.20
Canadian Index of Median Income (base=100)	76.30	105.20

Source: Statistics Canada, Income Statistics Division, T1 Family File (T1FF) based on the final tax file, 2021



Source: Statistics Canada, Income Statistics Division, T1 Family File (T1FF) based on the final tax file, 2021



Source: 2021 Census