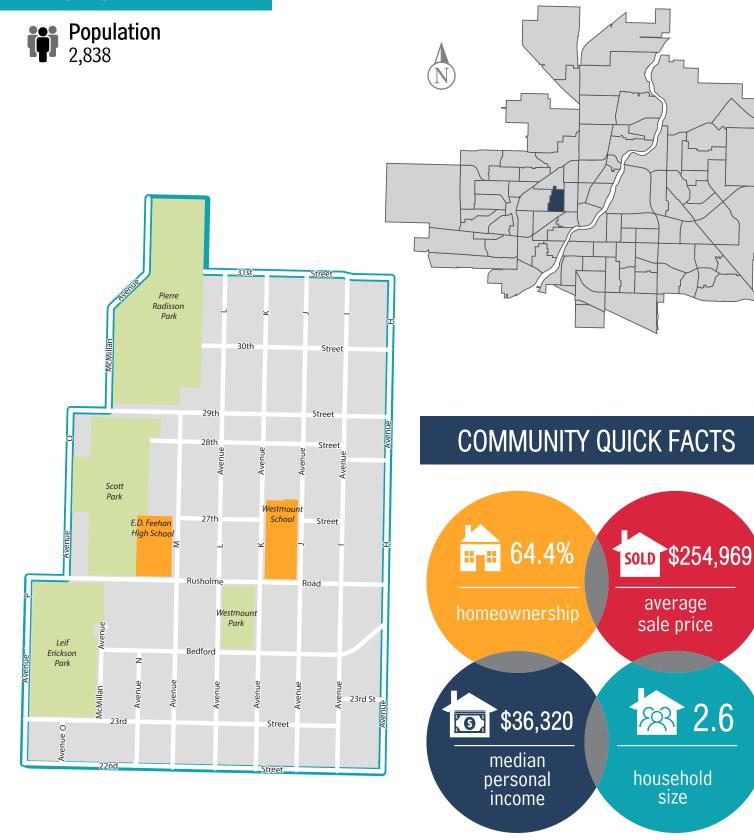
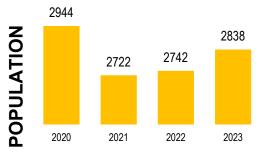
Westmount

MUNICIPAL WARD 2



WESTMOUNT



Source: eHealth Saskatchewan, 2023

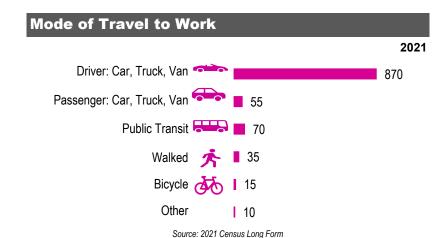
Age Group 2023 85+ 80 to 84 75 to 79 70 to 74 65 to 69 60 to 64 55 to 59 50 to 54 45 to 49 40 to 44 35 to 39 30 to 34 25 to 29 20 to 24 15 to 19 10 to 14 05 to 09 00 to 04 200 100 200 100 Female Male Source: eHealth Saskatchewan, 2023

Ethnic Diversity

Higher number indicates greater diversity	2021
Westmount	0.49
Saskatoon	0.46

Source: 2021 Census

Mother Tongue		
Top Languages	2021	
English	1945	
Tagalog (Pilipino, Filipino)	65	
Urdu	0	
Bengali	90	
Ojibway	0	



Registered Vehicles			
	2021	2022	
Total (LV & PV)	1900	448	
Per Person	0.7	0.2	
Saskatoon Per Person	0.8	0.9	

Source: SGI

LV - light vehicles (commercial & private) PV - private passenger vehicle

Education Level	
	2021
No Certificate/diploma/degree	275
High school certificate or equivalent	455
Apprentice/trades certificate/diploma	145
College/CEGEP/non-university cert./dipl.	240
University diploma or degree	55
Source: 2021 Census Long Form	

Postsecondary Enrolme	ent		
	2020	2021	2022
Saskatchewan Polytechnic	33	30	32
University of Saskatchewan	48	0	50

Source: Saskatchewan Polytechnic Administrative Office and University of Saskatchewan Registrar's Office

Enrolment by School

P- Saskatoon Public School	S - Greater Saskatoon Catholic Schools		Catholic Schools
	2020	2021	2022
E. D. Feehan High School (s)	507	505	480
Westmount School (p)	226	228	253



Household Structure 2021 One-family households 480 Multiple-family households 15 Non-family households 370 Total one-parent families 210 Total households 975 Household size 2.6

Source: 2021 Census

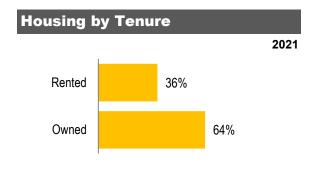
Age of Dwelling 2021 Before 1960 50% 1961-1980 25% 1981-1990 5% 3% 1991-2000 2001-2005 3% 2006-2010 6% 2011-2016 5% 2016-2021 1%

Source: 2021 Census

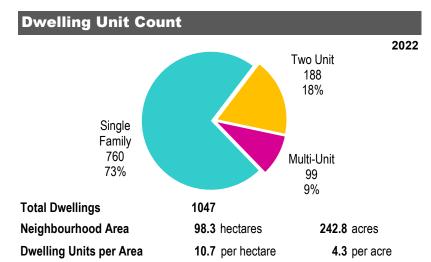
Housing Affordability			
Median Multiple	2021	2022	
Saskatoon	3.98	3.81	
Westmount	2.51	3.01	
Note: Median Multiple of 3.0 & under is rated as "affordable"			

Source: City of Saskatoon, Assessment & Taxation and RBC Economics Research

Housing Costs	
	2021
Average Owner's Major Payments	\$1,214
Average Gross Rent	\$1,096
Source: 2021 Census	



Source: 2021 Census



Source: City of Saskatoon, Planning & Development

Real Estate Sales			
2022	No. of Sales	Average	e Price
Condo Townhouse	0	\$	-
High Rise Apt Condo	0	\$	-
Low Rise Apt Condo	0	\$	-
Semi-detached	1	\$ 2	296,900
Semi-detached - two titles	3	\$ 2	263,267
Single Family Dwelling	72	\$ 2	204,740

Source: City of Saskatoon, Assessment & Taxation

Park Space		
2022	Hectares	Acres
Total Park Area	21.1	52.0
Population per Park Area	134.8	54.5

Park Type: N - Neighbourhood D - District MD - Multi-district SU- Special Use I - Industrial

Leif Erickson	N	5.4	13.2
Pierre Radisson	D	8.6	21.3
Scott	D	5.9	14.5
Westmount	N	1.2	2.9

Source: City of Saskatoon, Planning & Development

WESTMOUNT

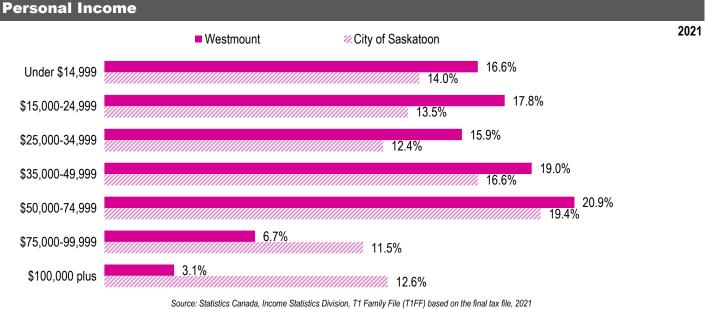
Voter '	Turn-out ('	%)
Provincial	2007	65%
Federal	2008	47%
Civic	2009	24%
Federal	2011	45%
Provincial	2011	54%
Civic	2012	21%
Federal	2015	61%
Provincial	2016	30%
Civic	2016	25%
Federal	2019	57%
Provincial	2020	40%
Civic	2020	18%

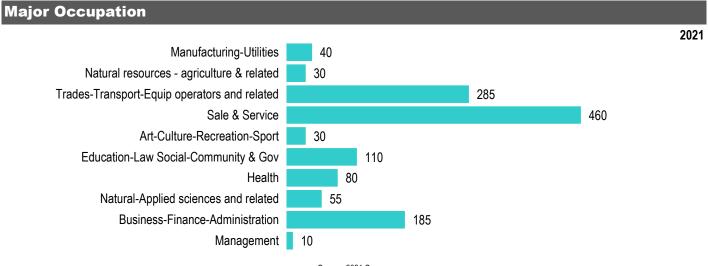
Source: City of Saskatoon, City Clerk's office; Elections Saskatchewan; and Elections Canada

Licensed Home-Based Businesses		
	2021	2022
Saskatoon	5353	5293
Westmount	49	41
Source: City of Saskatoon, Business License Program		

Labour Force		
		2021
	Westmount	Saskatoon
Labour Force Participation Rate	65.3%	69.7%
Economic Dependency Ratio	34.5%	19.5%
Median Total Income (personal)	\$34,690	\$43,820
Provincial Index of Median Income (base=100)	82.50	104.20
Canadian Index of Median Income (base=100)	83.30	105.20

Source: Statistics Canada, Income Statistics Division, T1 Family File (T1FF) based on the final tax file, 2021





Source: 2021 Census